

TRIDENT/CS/2019 November 5, 2019

The Manager	The Manager
Listing Department	Listing Department
National Stock Exchange of India Limited	BSE Limited
Exchange Plaza, Plot No. C/1, G Block	Phiroze Jeejeebhoy Towers
Bandra Kurla Complex, Bandra (E)	Dalal Street
Mumbai - 400 051	Mumbai - 400 001
Scrip Code:- TRIDENT	Scrip Code:- 521064

Dear Sir/ Madam

Sub: Intimation of Schedule of Investor Conference

In terms of Regulation 30 of the SEBI (Listing Obligations and Disclosure Requirements) Regulations, 2015, please find below the proposed schedule of "Investor Conference Meetings" in which the Company will participate:

Day/Date	Details	Organizer	Place
Thursday,	JM Financial-India	JM Financial	Mumbai
November 7, 2019	Conference	JM I IIIdiiCiat	Mullibal

Further, the copy of the latest presentation that would be given during the above Conference has already been uploaded on the official website of the Company i.e. www.tridentindia.com and a copy is enclosed herewith.

Please note that Dates/Participants are subject to changes. Changes may happen due to exigencies on the part of Analyst/Institutional Investor/Company.

Submitted for your information and records.

Thanking you, Yours sincerely,

For Trident Limited

(Ramandeep Kaur) **Company Secretary**

ICSI Membership No.: F9160

Encl: as above



TRID

TRID TRID TRID TRID TRID TRIDET TRIDE

Trident Limited

Q2 FY20 Earnings Presentation















Safe Harbour

This presentation has been prepared by Trident Limited (the "Company") for general information purposes only, without regard to any specific objectives, suitability, financial situations and needs of any particular person and does not constitute any recommendation or form part of any offer or invitation, directly, in any manner, or inducement to sell or issue, or any solicitation of any offer to purchase or subscribe for, any securities of the Company, nor shall it or any part of it or the fact of its distribution form the basis of, or be relied on in connection with, any contract or commitment therefor. This presentation does not solicit any action based on the material contained herein. Nothing in this presentation is intended by the Company to be construed as legal, accounting or tax advice.

This presentation has been prepared by the Company based upon information available in the public domain. This presentation has not been approved and will not or may not be reviewed or approved by any statutory or regulatory authority in India or by any Stock Exchange in India. This presentation may include statements which may constitute forward-looking statements. The actual results could differ materially from those projected in any such forward-looking statements because of various factors. The Company assumes no responsibility to publicly amend, modify or revise any forward-looking statements, on the basis of any subsequent developments, information or events, or otherwise.

This presentation contains certain forward-looking statements relating to the business, financial performance, strategy and results of the Company and/ or the industry in which it operates. Forward-looking statements are statements concerning future circumstances and results, and any other statements that are not historical facts, sometimes identified by the words including, without limitation "believes", "expects", "predicts", "intends", "projects", "plans", "estimates", "aimis", "foresees", "anticipates", "and similar expressions. The forward-looking statements, including those cited from third party sources, contained in this presentation are based on numerous assumptions and are uncertain and subject to risks. A multitude of factors including, but not limited to, changes in demand, competition and technology, can cause actual events, performance or results to differ significantly from any anticipated development. Neither the Company nor its affiliates or advisors or representatives nor any of its or their parent or subsidiary undertakings or any such person's officers or employees guarantees that the assumptions underlying such forward-looking statements are free from errors nor does either accept any responsibility for the future accuracy of the forward-looking statements contained in this presentation or the actual occurrence of the forecasted developments. Forward-looking statements speak only as of the date of this presentation and are not guarantees of future performance. As a result, the Company expressly disclaims any obligation or undertaking to release any update or revisions to any forward-looking statements in this presentation as a result of any change in expectations or any change in events, conditions, assumptions or circumstances on which these forward looking statements are based. Given these under reliance on these forward-looking statements.

The information contained in these materials has not been independently verified. None of the Company, its directors, promoter or affiliates, nor any of its or their respective employees, advisers or representatives or any other person accepts any responsibility or liability whatsoever, whether arising in tort, contract or otherwise, for any errors, omissions or inaccuracies in such information or opinions or for any loss, cost or damage suffered or incurred howsoever arising, directly or indirectly, from any use of this presentation or its contents or otherwise in connection with this presentation, and makes no representation or warranty, express or implied, for the contents of this presentation including its accuracy, fairness, completeness or verification or for any other statement made or purported to be made by any of them, or on behalf of them, and nothing in this presentation or at this presentation shall be relied upon as a promise or representation in this respect, whether as to the past or the future. Past performance is not a guide for future performance. The information contained in this presentation is current, and if not stated otherwise, made as of the date of this presentation. The Company undertakes no obligation to update or revise any information in this presentation as a result of new information, future events or otherwise. Any person/ party intending to provide finance/ invest in the shares/ businesses of the Company shall do so after seeking their own professional advice and after carrying out their own due diligence procedure to ensure that they are making an informed decision.

This presentation is not a prospectus, a statement in lieu of a prospectus, an offering circular, an advertisement or an offer document under the Companies Act, 2013, as amended, the Securities and Exchange Board of India (Issue of Capital and Disclosure Requirements) Regulations, 2009, as amended, or any other applicable law in India.

This presentation is strictly confidential and may not be copied or disseminated, in whole or in part, and in any manner or for any purpose. No person is authorized to give any information or to make any representation not contained in or inconsistent with this presentation and if given or made, such information or representation must not be relied upon as having been authorized by any person. Failure to comply with this restriction may constitute a violation of the applicable securities laws. Neither this document nor any part or copy of it may be distributed, directly or indirectly, in the United States. The distribution of this document in certain jurisdictions may be restricted by law and persons in to whose possession this presentation comes should inform themselves about and observe any such restrictions. By reviewing this presentation, you agree to be bound by the foregoing limitations. You further represent and agree that you are located outside the United States and you are permitted under the laws of your jurisdiction to receive this presentation.

This presentation is not an offer to sell or a solicitation of any offer to buy the securities of the Company in the United States or in any other jurisdiction where such offer or sale would be unlawful. Securities may not be offered, sold, resold, pledged, delivered, distributed or transferred, directly or indirectly, in to or within the United States absent registration under the Securities Act, except pursuant to an exemption from, or in a transaction not subject to, the registration requirements of the Securities Act and in compliance with any applicable securities laws of any state or other jurisdiction of the United States. The Company's securities have not been and will not be registered under the United States Securities Act of 1933, as amended.



Overview

Textiles

Largest Player in terms of Terry Towel Capacity & One of the largest players in Home Textile Space in India



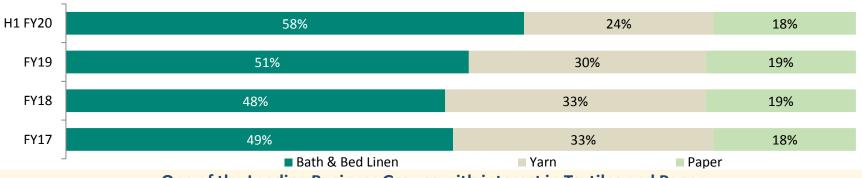


Paper

Highest Operating Margin among Key Listed Players in India



Revenue Split between segments



One of the Leading Business Groups with interest in Textiles and Paper



Snapshot

Key Market Statistics	01-Nov-2019
BSE Ticker	521064
NSE Ticker	Trident
Bloomberg Code	TRID:IN
Reuters	TRIE.NS
Market Price (Rs)	62.15
Market Cap (INR Crore / USD Mn)	3167/ 446
Number of Outstanding Shares (Crore)	50.96
Face Value	Rs. 10 per share
52-week High / Low (Rs.)	75.60 / 52.15

Shareholding Pattern – 30th Sep, 2019					
Category	Sep, 2019 June, 2019				
Promoters	71.06%	71.06%			
Institutions	2.41%	3.23%			
Public	26.53%	25.71%			

Global Presence

Corporate Office : Ludhiana, Punjab

Manufacturing Facilities at: Sanghera & Dhaula, Punjab

Budni, Madhya Pradesh

Marketing Offices (India): Mumbai, Gurgaon

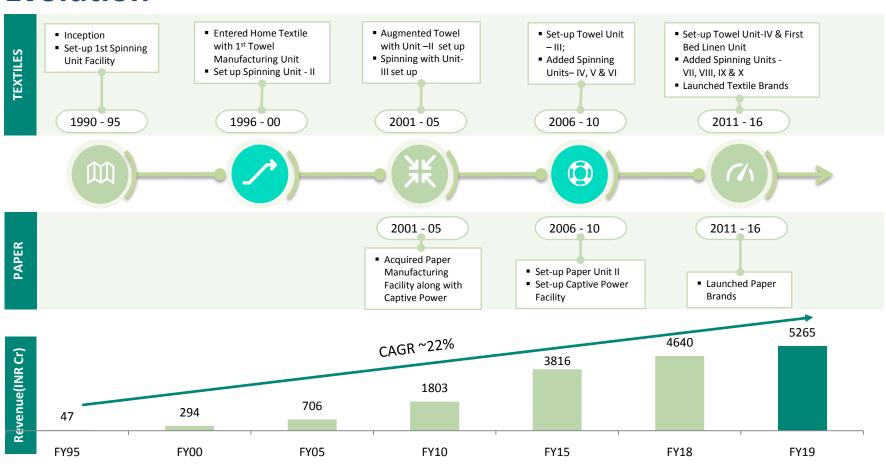
Kolkata, Bengaluru

Marketing Offices (Intl.): New York, United States

Cheshire, United Kingdom



Evolution



Transformed from a Pure Play Yarn Player to an Integrated Textiles and Paper Manufacturer

Key Highlights - P&L

H1 FY20

TOTAL INCOME (INR CR)

2641 +4%

H1 FY19: 2542

PBT (INR CR)

331 +41%

H1 FY19: 235

EBIDTA (INR CR)

560 +18%

H1 FY19: 473

PAT (INR CR)

260 +56%

H1 FY19: 167

EBIT (INR CR)

390 +35%

H1 FY19: 287

EPS (INR)

5.11 +156%

H1 FY19: 3.28

- Revenue for the period ended 30 Sep 2019 stood at INR 2641 crores registering a growth of 4% Y-o-Y as compared to INR 2542 Crores in H1 FY19.
- Bed Linen segment capacity utilization for Q2 FY20 stood at 62%
- Finance Cost in Q2 FY20 reduced by 17% Q-o-Q
- EBITDA stood at INR 560 crores in H1 FY20 compared to INR 474 crores in H1 FY19. EBITDA Margin stood at 21% in H1 FY20
- PAT of INR 260 crores with ~9.9% PAT Margin in H1 FY20.
- EPS stood at INR 5.11 in H1 FY20, marking an improvement of 156% Y-o-Y.

Key Highlights - B/S

as on September 30, 2019

NET DEBT (INR CR)

FY19: 2344

LT DEBT (INR CR)

1506 -838Cr 1123 -171Cr

FY19: 1294

NET DEBT/EQUITY

0.5

FY19:0.8

NET DEBT/EBIDTA

1.5

FY19: 2.3

REPAYMENT (INR CR)

178

H1 FY19: 187

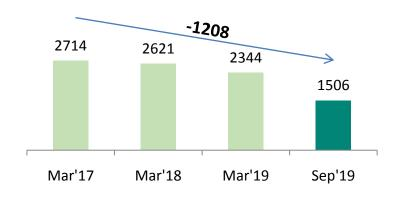
CASH PROFIT (INR CR)

430

H1 FY19: 353

- Repayment of Long Term Debt by INR 178 Crore in **H1 FY20**
- Net Debt reduced by INR 838 Crore owing to reduction in utilization of short term borrowings which stood at INR 631 crores as on 30 Sep 19 visà-vis INR 988 crores on 30 Sep 18
- Cash Profit of INR 430 Crore during H1 FY20

Net Debt (Rs in Crs)



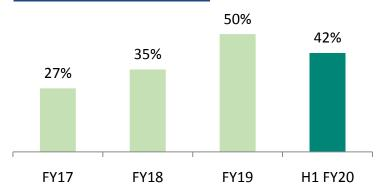
P&L Statement (S)

Particulars	Q2 FY20	Q2 FY19	Shift	H1 FY20	H1 FY19	Shift
Total Income	1,327.8	1402.3	-5.3%	2640.9	2542.4	3.9%
EBITDA	259.0	269.8	-4.0%	559.6	472.8	18.4%
EBITDA %	19.5%	19.2%	+27bps	21.2%	18.6%	+259bps
Depreciation	84.9	91.7	-7.4%	169.5	186.1	-8.9%
EBIT	174.1	178.1	-2.2%	390.1	286.7	36.0%
Finance Cost	27.1	24.9	8.8%	59.6	51.9	14.8%
Profit Before Tax	147.0	153.2	-4.0%	330.5	234.8	40.8%
Profit After Tax	137.1	108.4	26.5%	260.3	166.9	55.9%
EPS (INR)	2.69	2.13	26.3%	5.11	3.28	55.8%
Cash Profit	221.9	200.1	10.9%	429.9	353.0	21.8%

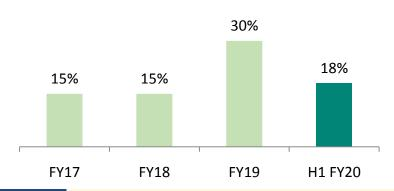
Dividend Payout

Year	Total Div%	Div. Amt. (INR Per Share)	Туре	%age
H1 FY20	18%	1.80/-	2 nd Interim	9%
UT LIZO	10%		1 st Interim	9%
			Final	6%
EV10	20%	30% 3.00/- 2 nd Ir	3 rd Interim	12%
FY19 30%	30%		2 nd Interim	6%
			1 st Interim	6%
			Final	3%
FY18 15%	15%	1.50/-	2 nd Interim	6%
			1 st Interim	6%
			Final	3%
FY17 15%	15%	1.50/-	2 nd Interim	6%
		1 st Interim	6%	

Dividend Payout Ratio



Historical Dividends (%age of Face Value)



^{*}Dividend Distribution Policy is available at www.tridentindia.com

Management Comment

Commenting on the performance, Mr. Rajinder Gupta, Chairman at Trident Group said:

"In spite of latest economic challenges, your Company has demonstrated high resilience by having increased capacity utilizations in the Bath & Bed Linen segment, generating industry leading margins in the paper business, improving cash flows and following prudent capital allocation policy by reducing debt.

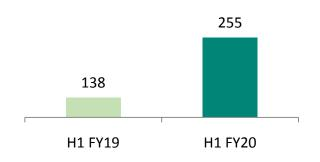
Going forward our focus remains on increasing utilization of the capacities, generating free cash flow and improving our return ratios. There might be some headwinds pertaining to yarn business and economic uncertainties, but overall we foresee buoyant times for our stakeholders as we strive to create value for them."

Textile - Financials

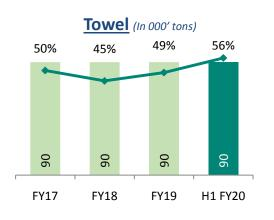
Sales (INR Crores)

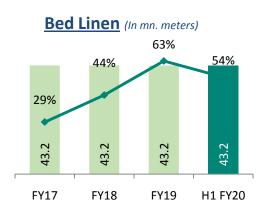
EBIT (INR Crores)

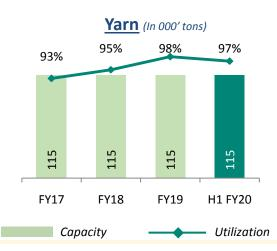




Capacity Utilization

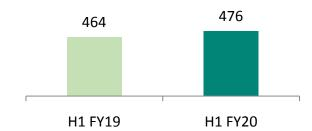




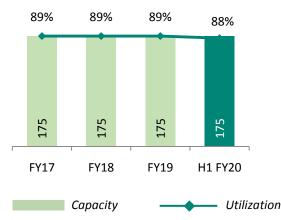


Paper - Financials

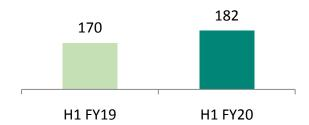
Sales (INR Crores)



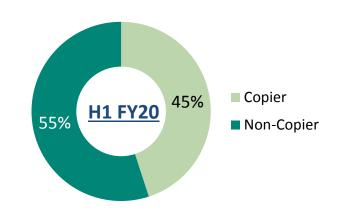
Capacity Utilization (Tonnage Basis)



EBIT (INR Crores)

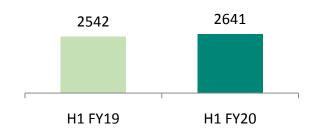


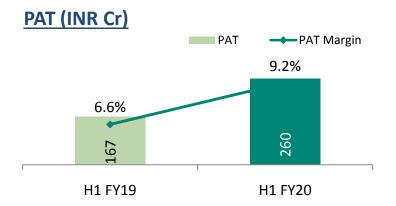
Copier v/s Non-Copier



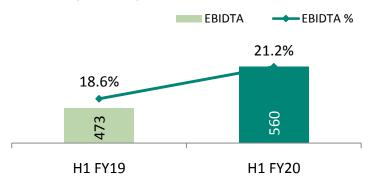
Financial Performance

Revenue (INR Cr)

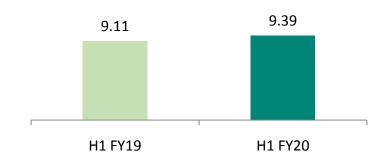




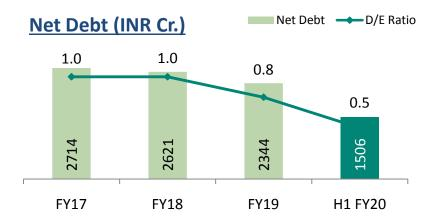
EBIDTA (INR Cr)

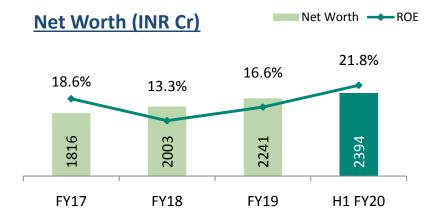


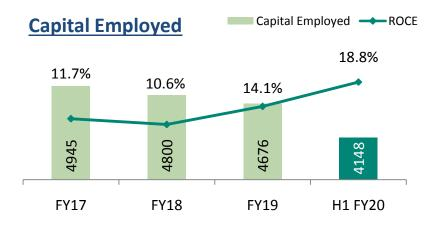
Interest Coverage Ratio

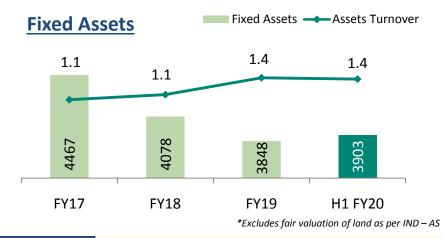


Financial Performance









Key Ratios

Particulars (INR crore)	H1 FY20	FY19	FY18
Return on Capital Employed*	18.8%	14.1%	10.6%
Return on Equity*	21.8%	16.6%	13.3%
Interest Coverage	9.4	8.7	7.7
Net Debt to Equity	0.5	0.8	1.0
Net Debt / EBITDA	1.3	2.3	2.9

*Excludes fair valuation of land as per IND – AS

Credit Rating:

- CRISIL AA-/ CARE AA- (LT Bank Facilities)
- CRISIL A1+/ CARE A1+ (ST Bank Facilities)

CP Rating:

CRISIL A1+/ IND A1+

Balance Sheet (S)

Particulars (INR crore)	As on Sep 30, 2019	As on Mar 31, 2019	Particulars (INR crore)	As on Sep 30, 2019	As on Mar 31, 2019	
Source of Funds			Application of Funds			
Equity	3084.6	<u>2931.3</u>	Non Current Assets	<u>4046.1</u>	<u>4080.0</u>	
Equity Share Capital	509.6	509.6	Property, Plant & Equipment	3601.1	3672.5	
Equity Share Capital	309.0	309.0	Capital Work-in-Progress	175.7	131.8	
Other Equity	2575.0	2421.7	Intangible Assets	125.4	43.5	
Non-Current Liabilities	<u>1191.2</u>	<u>1361.9</u>	Intangible Assets under devp.	0.9	-	
Borrowings	775.4	953.6	Financial Assets	134.0	133.2	
zonowings	773.7	333.0	Other Non Current Assets	9.1	99.0	
Deferred Tax Liabilities	372.9	408.3 <u>Current Assets</u>		<u>1619.5</u>	<u>2023.2</u>	
Other Non Current Liabilities	42.9		Inventories	597.8	1000.9	
Current Liabilities	1389.7	1810.1	Financial Assets			
Current Liabilities	<u> 1365.7</u>		- Investments	223.5	66.9	
Financial Liabilities	1309.6	1755.3	- Trade Receivables	469.6	662.0	
	2000.0	2700.0	- Cash & Cash Equivalents	8.9	9.5	
Provisions	22.4	19.2	- Other Bank Balances	15.6	15.6	
			- Other Financial Assets	114.4	158.1	
Other Current Liabilities	57.7	35.5	Other Current Assets	189.5	110.1	
TOTAL	5665.6	6103.2	TOTAL	5665.6	6103.2	



For more information about us, please visit www.tridentindia.com

Abhinav Gupta/ Ankit Mahajan **Investor Relations, Trident Limited**

Tel: +91 161 5039 999 Fax: +91 161 5039 900

Email: abhinavgupta@tridentindia.com;

ankitmahajan@tridentindia.com